# FUNDFACTS

## IA CLARINGTON INHANCE MODERATE SRI PORTFOLIO - SERIES F6 UNITS

June 14, 2024

Clarington<sup>®</sup>

This document contains key information you should know about IA Clarington Inhance Moderate SRI Portfolio. You can find more details in the fund's simplified prospectus. Ask your representative for a copy, contact IA Clarington Investments Inc. at 1.800.530.0204 orfunds@iaclarington.com, or visit www.jaclarington.com

Before you invest in any fund, consider how the fund would work with your other investments and your tolerance for risk.

59.77%

17.49%

9 99%

6.94%

4.34%

1.21%

0.26%

7

100.00%

## **QUICK FACTS**

Fund code(s): CCM5018 Date series started: June 25, 2015 Total value of fund on April 30, 2024: \$293.82 million Management expense ratio (MER): 1.00%

Fund manager: IA Clarington Investments Inc.

Portfolio manager: iA Global Asset Management Inc.

Portfolio sub-advisor: Vancity Investment Management Ltd.

Distributions: Monthly: fixed dollar amount per unit targeted between 5% and 7% of series' NAV at end of previous calendar year (automatically reinvested unless you request to receive it in cash).

Minimum investment: \$500 initial; \$50 additional (may be waived)

## What does the fund invest in?

The fund aims to generate interest and dividend income with the potential for capital appreciation by investing primarily in a diversified portfolio of other mutual funds that meet the sub-advisor's socially responsible investment ("SRI") principles, with a bias towards Canadian income and bond mutual funds and the remainder in equity mutual funds. The fund may invest up to 49% of its assets in foreign securities. The target asset allocation is 60% - 80% in fixed income securities and 20% - 40% in equity securities.

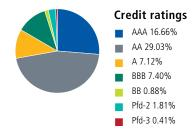
The charts below give you a snapshot of the fund's investments on April 30, 2024. The Investment mix chart shows the fund's proportionate sector allocation of the reference funds' investments and where applicable, the fund's direct investments. The Fund's investments will change.

## Top 10 investments (April 30, 2024)

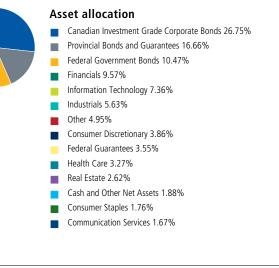
- IA Clarington Inhance Bond SRI Fund, Series I 1.
- IA Clarington Inhance Monthly Income SRI Fund, Series I 2.
- 3. IA Clarington Inhance Global Equity SRI Fund, Series I
- IA Clarington Inhance Canadian Equity SRI Class, Series I 4.
- IA Clarington Inhance Global Equity SRI Class, Series I 5. IA Clarington Inhance Global Small Cap SRI Fund, Series I
- 6.
- Cash and Other Net Assets

## Total percentage of top 10 investments:





## Investment mix (April 30, 2024)



## How risky is it?

The value of the fund can go down as well as up. You could lose money.

One way to gauge risk is to look at how much a fund's returns change over time. This is called "volatility".

In general, funds with higher volatility will have returns that change more over time. They typically have a greater chance of losing money and may have a greater chance of higher returns. Funds with lower volatility tend to have returns that change less over time. They typically have lower returns and may have a lower chance of losing money.

## **Risk rating**

IA Clarington Investments Inc. has rated the volatility of this fund as low to medium

This rating is based on how much the fund's returns have changed from year to year. It doesn't tell you how volatile the fund will be in the future. The rating can change over time. A fund with a low risk rating can still lose money.

Low Low to medium	Medium	Medium to high	High
-------------------	--------	-------------------	------

For more information about the risk rating and specific risks that can affect the fund's returns, see the section "What are the Risks of Investing in this Fund?" of the fund's simplified prospectus.

## No quarantees

Like most mutual funds this fund doesn't have any guarantees. You may not get back the amount of money you invest.

## **IA CLARINGTON INHANCE MODERATE SRI PORTFOLIO - SERIES F6 UNITS**

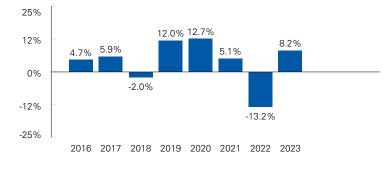
## How has the fund performed?

This section tells you how Series F6 units of the fund have performed over the past eight years. Returns are after expenses have been deducted. These expenses reduce the fund's returns.

#### Year-by-year returns

This chart shows how Series F6 units of the fund performed in each of the past eight calendar years. The fund dropped in value in two of the eight years.

The range of returns and change from year to year can help you assess how risky the fund has been in the past. It does not tell you how the fund will perform in the future.



## Who is this fund for?

#### Investors who:

- Seek the possibility for income and capital appreciation\*;
- Have low to medium risk tolerance;
- Plan to invest over the medium to long term.

This fund is appropriate for investors seeking investments in a fund with a focus on SRI principles.

\*Distributions on this series are expected to include a return of capital, which can erode the value of your investment.

## How much does it cost?

## The following tables show the fees and expenses you could pay to buy, own and sell Series F6 units of the fund. The fees and expenses, including any commissions, can vary among series of a fund and among funds. Higher commissions can influence representatives to recommend one investment over another. Ask about other funds and investments that may be suitable for you at a lower cost.

## 1. Sales charges

This series is sold with no sales charge and no redemption fee. However, your representative's firm may charge you a fee in respect of your investment; any such fee would be set out in an agreement between you and your representative's firm.

## 2. Fund expenses

You don't pay these expenses directly. They affect you because they reduce the fund's returns.

As at March 31, 2024, the fund's expenses were 1.02% of its value. This equals \$10.20 for every \$1,000 invested.

	Annual rate (as a % of the fund′s value)
Management expense ratio (MER) This is the total of the fund's management fee (including the trailing commission), fixed administration fee and operating expenses.	1.00%
Trading expense ratio (TER) These are the fund's trading costs.	0.02%
Fund expenses	1.02%

## More about the trailing commission

There is no trailing commission paid for Series F6 units of the fund.

## Best and worst 3-month returns

This table shows the best and worst returns for Series F6 units of the fund in a 3-month period over the past eight years. The best and worst 3-month returns could be higher or lower in the future. Consider how much of a loss you could afford to take in a short period of time.

	Return	3 months ending	If you invested \$1,000 at the beginning of the period
Best return	9.62%	January 31, 2024	Your investment would rise to \$1,096
Worst return	-9.17%	June 30, 2022	Your investment would drop to \$908

## Average return

A person who invested \$1,000 in Series F6 units of the fund since its inception holds today \$1,338, which represents an annual compounded rate of return of 3.35%.

## A word about tax

In general, you'll have to pay income tax on any money you make on a fund. How much you pay depends on the tax laws where you live and whether or not you hold the fund in a registered plan, such as a Registered Retirement Savings Plan or a Tax-Free Savings Account.

Keep in mind that if you hold your fund in a non-registered account, fund distributions are included in your taxable income, whether you get them in cash or have them reinvested.

## **IA CLARINGTON INHANCE MODERATE SRI PORTFOLIO - SERIES F6 UNITS**

## 3. Other fees

You may have to pay other fees when you buy, hold, sell or switch units of the fund.

Fee	What you pay
Dealer Advisor Fee	This Series is designed for investors who participate in programs that charge fees directly to the investor. Investors in this Series may pay a dealer advisor fee to their dealer. This dealer advisor fee is determined between the investor and the dealer. Depending on the arrangement between the investor and the dealer, the dealer advisor fee may be a component or may be the only fee payable in respect of an investor's investment account. We may have an arrangement with your dealer to collect the dealer advisor fee from you on behalf of your dealer, by redeeming (without charges) a sufficient number of securities from you are count on a monthly basis. Where we collect a dealer advisor fee, in addition to any other fees that are separately negotiated with and directly payable to us. Please speak with your dealer about this option and whether it's available. This option is not available with order execution only dealers, such as discount brokers.
Short-term trading fee	We may charge up to 2.00% of the value of units if there is a pattern of excessive redemptions/switches within 90 days of buying them. This fee goes to the fund.
Switch fee	Your representative's firm may charge you up to 2.00% of the value of units you switch.

## What if I change my mind?

## Under securities law in some provinces and territories, you have the right to:

- withdraw from an agreement to buy mutual fund securities within two business days after you receive a simplified prospectus or Fund Facts document, or
- cancel your purchase within 48 hours after you receive confirmation of the purchase.

In some provinces and territories, you also have the right to cancel a purchase, or in some jurisdictions, claim damages, if the simplified prospectus, Fund Facts document or financial statements contain a misrepresentation. You must act within the time limit set by the securities law in your province or territory. For more information, see the securities law of your province or territory or ask a lawyer.

## For more information

Contact IA Clarington Investments Inc. or your representative for a copy of the fund's simplified prospectus and other disclosure documents. These documents and the Fund Facts make up the fund's legal documents.

IA Clarington Investments Inc. | Business Office 26 Wellington Street East, Suite 600, Toronto, Ontario M5E 1S2

IA Clarington Investments Inc. | Head Office 1080 Grande Allée West, PO Box 1907, Québec City, Québec G1K 7M3

Phone: 1.800.530.0204 | Email: funds@iaclarington.com www.iaclarington.com

To learn more about investing in mutual funds, see the brochure **Understanding mutual funds**, which is available on the website of the Canadian Securities Administrators at www.securities-administrators.ca.

