# **ETF**FACTS



## IA CLARINGTON STRATEGIC CORPORATE BOND FUND - ETF SERIES UNITS - ISCB

September 26, 2023

This document contains key information you should know about IA Clarington Strategic Corporate Bond Fund. You can find more details in the fund's simplified prospectus. Ask your representative for a copy, contact IA Clarington Investments Inc. at 1.800.530.0204 or funds@iaclarington.com, or visit www.iaclarington.com.

Before you invest in any fund, consider how the fund would work with your other investments and your tolerance for risk.

#### QUICK FACTS

Date series started: October 25, 2023

Total value of fund on July 31, 2023: \$525.80 million

Management expense ratio (MER): The MER is not available because this is a

new series

Distributions: Intends to pay a distribution monthly; the distribution amount is reviewed periodically and does not necessarily target a fixed percentage of the series' net asset value.

TRADING INFORMATION (12 months ending July 31, 2023)

Ticker symbol: ISCB Exchange: TSX

Currency: Canadian Dollars

PRICING INFORMATION (12 months ending July 31, 2023)

Market price: This information is not available because the ETF has not yet

completed 12 consecutive months

Net asset value (NAV): This information is not available because the ETF has not

yet completed 12 consecutive months

\*Source: 2023 TSX Inc. or its Licensors. All Rights Reserved.

Fund manager: IA Clarington Investments Inc.

Portfolio manager: iA Global Asset Management Inc.

Average daily volume\*: This information is not available because the ETF has not yet

**Number of days traded\*:** This information is not available because the ETF has not yet completed 12 consecutive months

**Average bid-ask spread\*:** This information is not available because the ETF has not yet completed 12 consecutive months

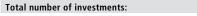
## What does the fund invest in?

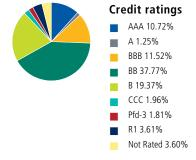
The fund seeks to provide income and the potential for long term capital growth by investing primarily in fixed income securities, allocated among North American corporate issuers, and between investment-grade and higher-yielding securities. The Fund may invest up to 50% of its assets in foreign securities.

The charts below give you a snapshot of the fund's investments on July 31, 2023. The fund's investments will change.

## Top 10 investments (July 31, 2023)

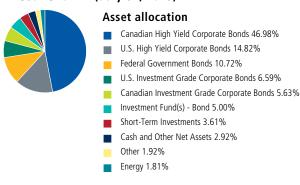
1.	Government of United States, 4.125%, 2032-11-15	5.70%		
2.	Cash and Other Net Assets	2.92%		
3.	iShares iBoxx \$ Investment Grade Corporate Bond ETF	2.56%		
4.	Russel Metals Inc., 5.750%, 2025-10-27	2.45%		
5.	Superior Plus LP, 4.250%, 2028-05-18	2.30%		
6.	SNC-Lavalin Group Inc., 7.000%, 2026-06-12	2.12%		
7.	Northland Power Inc., 9.250%, 2083-06-30	2.02%		
8.	Garda World Security Corp., 9.500%, 2027-11-01	1.96%		
9.	Wynn Las Vegas LLC/Capital Corp., 5.250%, 2027-05-15	1.91%		
10.	Doman Building Materials Group Ltd., 5.250%, 2026-05-15	1.90%		
Total percentage of top 10 investments: 25.84%				
	•			





## Investment mix (July 31, 2023)

completed 12 consecutive months



#### IA CLARINGTON STRATEGIC CORPORATE BOND FUND - ETF SERIES UNITS - ISCB

## How risky is it?

The value of the fund can go down as well as up. You could lose money.

One way to gauge risk is to look at how much a fund's returns change over time. This is called "volatility".

In general, funds with higher volatility will have returns that change more over time. They typically have a greater chance of losing money and may have a greater chance of higher returns. Funds with lower volatility tend to have returns that change less over time. They typically have lower returns and may have a lower chance of losing money.

#### Risk rating

IA Clarington Investments Inc. has rated the volatility of this fund as low.

This rating is based on how much the fund's returns have changed from year to year. It doesn't tell you how volatile the fund will be in the future. The rating can change over time. A fund with a low risk rating can still lose money.

Low	Low to medium	Medium	Medium to high	High
-----	------------------	--------	-------------------	------

For more information about the risk rating and specific risks that can affect the fund's returns, see the section "What are the Risks of Investing in this Fund?" of the fund's simplified prospectus.

## No guarantees

Like most mutual funds this fund doesn't have any guarantees. You may not get back the amount of money you invest.

# How has the fund performed?

This section tells you how ETF Series units of the fund have performed. However, this information is not available because the series is new.

#### Year-by-year returns

This section tells you how ETF Series units of the fund have performed in past calendar years. However, this information is not available because the series is new.

#### Best and worst 3-month returns

This section shows the best and worst returns for ETF Series units of the fund in a 3-month period. However this information is not available because the series is new.

## Average return

This section show the value and annual compounded rate of return of a hypothetical \$1,000 investment in ETF Series units of the fund. However, this information is not available because the series is new.

# **Trading ETFs**

ETFs hold a basket of investments, like mutual funds, but trade on exchanges like stocks. Here are a few things to keep in mind when trading ETFs:

# **Pricing**

ETFs have two sets of prices: market price and net asset value (NAV).

#### Market price

- ETFs are bought and sold on exchanges at the market price. The market price can change throughout the trading day. Factors like supply, demand, and changes in the value of an ETF's investments can affect the market price.
- You can get price quotes at any time during the trading day. Quotes have two parts: bid and ask.
- The bid is the highest price a buyer is willing to pay if you want to sell your ETF units. The ask is the lowest price a seller is willing to accept if you want to buy ETF units. The difference between the two is called the "bid-ask spread".
- In general, a smaller bid-ask spread means the ETF is more liquid. That means you are more likely to get the price you expect.

# Net asset value (NAV)

- Like mutual funds, ETFs have a NAV. It is calculated after the close of each trading day and reflects the value of an ETF's investment at that point in time.
- NAV is used to calculate financial information for reporting purposes like the returns shown in this document.

## Orders

There are two main options for placing trades: market orders and limit orders. A market order lets you buy or sell units at the current market price. A limit order lets you set the price at which you are willing to buy or sell units.

# **Timing**

In general, market prices of ETFs can be more volatile around the start and end of the trading day. Consider using a limit order or placing a trade at another time during the trading day.

## Who is this fund for?

#### Investors who:

- Seek income and the possibility for capital appreciation;
- Have low risk tolerance;
- Plan to invest over the medium to long term.

# A word about tax

In general, you'll have to pay income tax on any money you make on a fund. How much you pay depends on the tax laws where you live and whether or not you hold the fund in a registered plan, such as a Registered Retirement Savings Plan or a Tax-Free Savings Account.

Keep in mind that if you hold your fund in a non-registered account, fund distributions are included in your taxable income, whether you get them in cash or have them reinvested.

#### IA CLARINGTON STRATEGIC CORPORATE BOND FUND - ETF SERIES UNITS - ISCB

#### How much does it cost?

This section shows the fees and expenses you could pay to buy, own and sell ETF Series units of the fund. The fees and expenses, including any commissions, can vary among series of a fund and among funds. Higher commissions can influence representatives to recommend one investment over another. Ask about other funds and investments that may be suitable for you at a lower cost.

#### 1. Brokerage Commissions

You may have to pay a commission every time you buy and sell ETF Series units of the Fund. Commissions may vary by brokerage firm. Some brokerage firms may offer commission-free funds or require a minimum purchase amount.

## 2. Fund expenses

You don't pay these expenses directly. They affect you because they reduce the fund's returns.

The fund's expenses are made up of the management fee, fixed administration fee, other operating expenses and trading costs. The series' annual management fee is 0.70% and the annual fixed administration fee is 0.14% of the series' value. Because this series is new, its operating expenses and trading costs are not yet available.

## More about the trailing commission

There is no trailing commission paid for the ETF Series units of the Fund.

# What if I change my mind?

Under securities law in some provinces and territories, you have the right to cancel your purchase within 48 hours after you receive confirmation of the purchase.

In some provinces and territories, you also have the right to cancel a purchase, or in some jurisdictions, claim damages, if the simplified prospectus, ETF Facts document or financial statements contain a misrepresentation. You must act within the time limit set by the securities law in your province or territory. For more information, see the securities law of your province or territory or ask a lawyer.

## For more information

Contact IA Clarington Investments Inc. or your representative for a copy of the fund's simplified prospectus and other disclosure documents. These documents and the ETF Facts make up the fund's legal documents.

IA Clarington Investments Inc. | Business Office 522 University Ave. Suite 700, Toronto, Ontario M5G 1Y7

IA Clarington Investments Inc. | Head Office 1080 Grande Allée West, PO Box 1907, Québec City, Québec G1K 7M3

Phone: 1.800.530.0204 | Email: funds@iaclarington.com www.iaclarington.com

To learn more about investing in mutual funds, see the brochure Understanding mutual funds, which is available on the website of the Canadian Securities Administrators at www.securities-administrators.ca.

